Ks 2 Results 2019							
READING	National		St. Thomas Becket				
	Age	Greater	Age	Greater			
	related	Depth	related	Depth			
2017	71%	26%	81%	28%			
2018	75%	28%	81%	40%			
2019	73%	27%	97%	47%			
WRITING	National		St. Thomas				
			Becket				
	Age	Greater	Age	Greater			
	related	Depth	related	Depth			
2017	76%	22%	86%	30%			
2018	78%	20%	90%	38%			

MATHS	National		St. Thomas Becket	
	Age related	Greater Depth	Age related	Greater Depth
2017	75%	26%	88%	54%
2018	76%	24%	88%	33%
2019	79%	26%	90%	38%

21%

93%

35%

2019

78%

Link to Primary Performance tables http://www.education.gov.uk/schools/performance

Progress and Combined Reading, Writing and Maths 2019

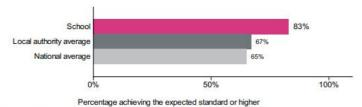
Progress in reading, writing and maths

Writing Reading Maths Number of pupils = 59 Number of pupils = 59 Number of pupils = 59 Pupils with adjusted scores = 0 Pupils with adjusted scores = 0 Pupils with adjusted scores = 0 Average 0.11 Average 1.35 Average -0.15 Confidence interval Confidence interval Confidence interval -1.5 to 1.7 -0.1 to 2.8 -1.5 to 1.2

Reading, writing and maths combined

Percentage of pupils achieving the expected standard or higher

Number of pupils = 60



Percentage of pupils achieving the higher standard

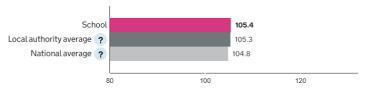
Number of pupils = 60



Average scaled score in:

Reading ?

Number of pupils = 57



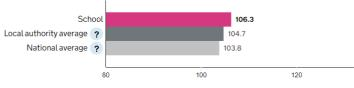
Average scaled score in reading

Explore data in detail View

View pupil breakdown

Maths ?

Number of pupils = 57



Average scaled score in maths